




LET'S TALK TULSA PARKS


Virtual Community Meeting with District 3 | Tuesday, October 6, 2020



INTRODUCTIONS







MEETING GOALS

- Provide background information, data & context to help us make informed decisions
- Gather feedback & input to help us prioritize funds & projects
- Identify gaps, issues, ideas & opportunities




MEETING PROTOCOLS

- Muting & talking
- Questions & comments
- "ELMO" & follow-up
- Words & intentions
- Community mindset







AGENDA

- Overview of community & district parks & recreation
- Capital funding & projects to repair & improve
- Small group discussions & open feedback
- Next steps



CHAT/COMMENT POLL: "What Tulsa park do you or your household visit most often?"

TULSA'S FOUR PARK SYSTEMS









TULSA PARKS AT A GLANCE



50+ Miles of Trails

Walking / Running Trails Equestrian trails at Mohawk Park



135 Parks

8,652 Acres of park land 72 Picnic shelters 22 Parks with Dedicated Gardens

Park Play Amenities

94 Playgrounds 6 Parks with Adult Fitness Equipment 104+ Sports Courts 185 Sports Fields



Aquatic features 7 Park fishing ponds/lakes 5 Pools 31 Splash pads & water playgrounds





100 Full Time Parks Employees

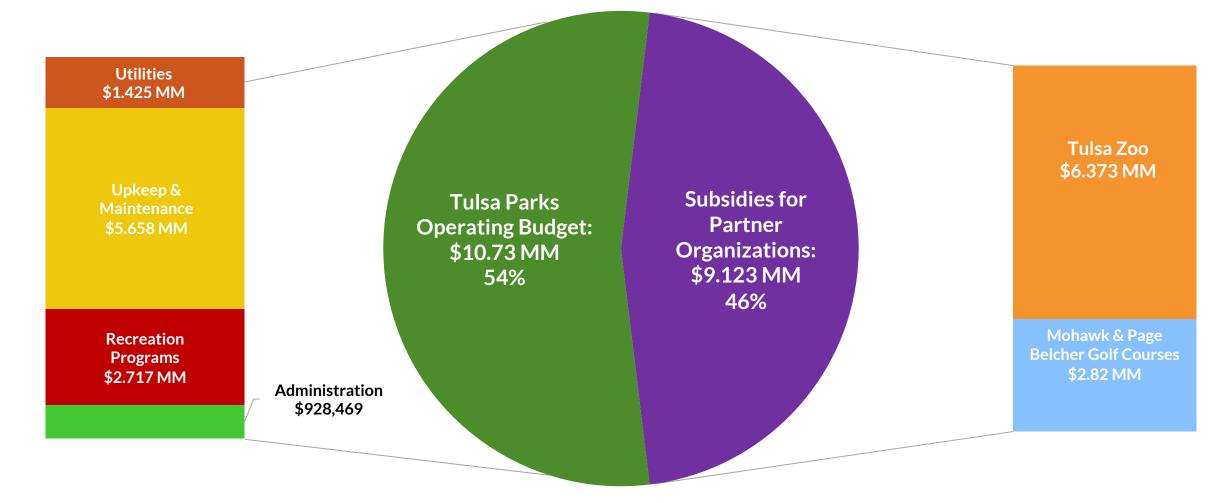
7 employees on our Administration Team 33 employees supporting recreation programs 60 employees supporting operations & maintenance



Recreation Facilities & Programs

8 Community & Specialty Centers 5 Indoor gymnasiums 5+ fitness & weight rooms 200+ recreation programs

CURRENT BUDGET ALLOCATIONS: FY 20/21



Total Budget: \$19.92 MM

THE DIFFERENCE & IMPACT TWO DECADES MAKE

TULSA PARKS IN 2000

- 123 Parks
- 6,000 Acres of park land
- 15 Community centers
- 4 Theatres/Specialty Centers
- 494 recreational program offerings per season
- 306 full-time employees
- 248 part-time & contract employees

TULSA PARKS IN 2020

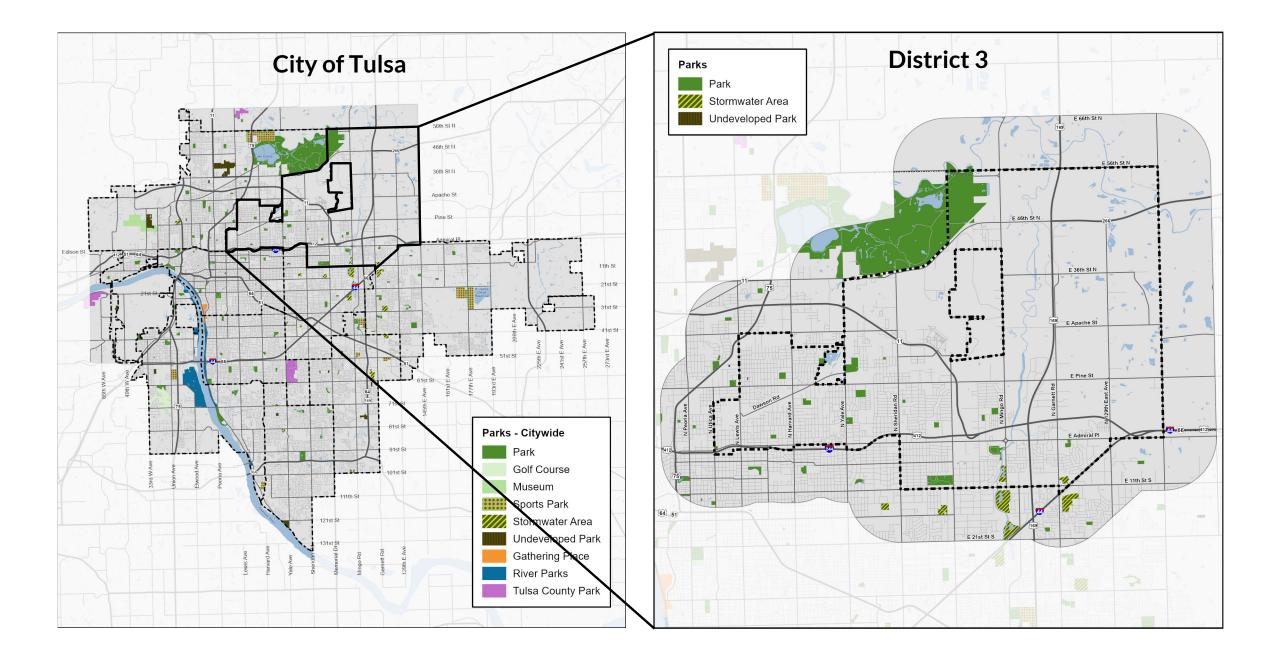
- 135 Parks
- 8,652 Acres of park land
- 6 Community centers
- 2 Specialty Centers
- 214 recreational program offerings per season*
- 100 full-time employees
- 68 part-time & contract employees

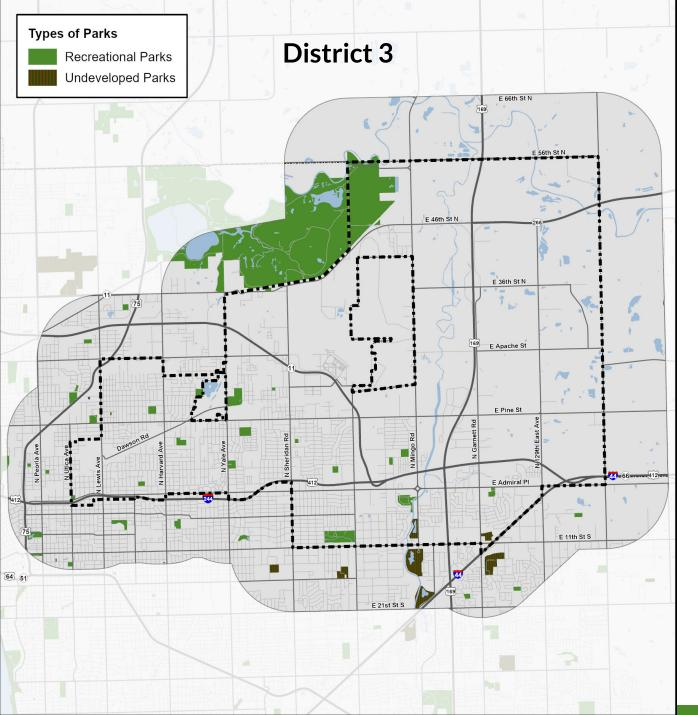
* This number is based on a typical season. Due to COVID-19, we have used 1999 vs. 2019 data here.

DISTRICT 3 PARK OVERVIEW



CHAT/COMMENT POLL: "What Tulsa park is closest to where you live?"





PARKS SERVING DISTRICT 3 (within 1 mile)

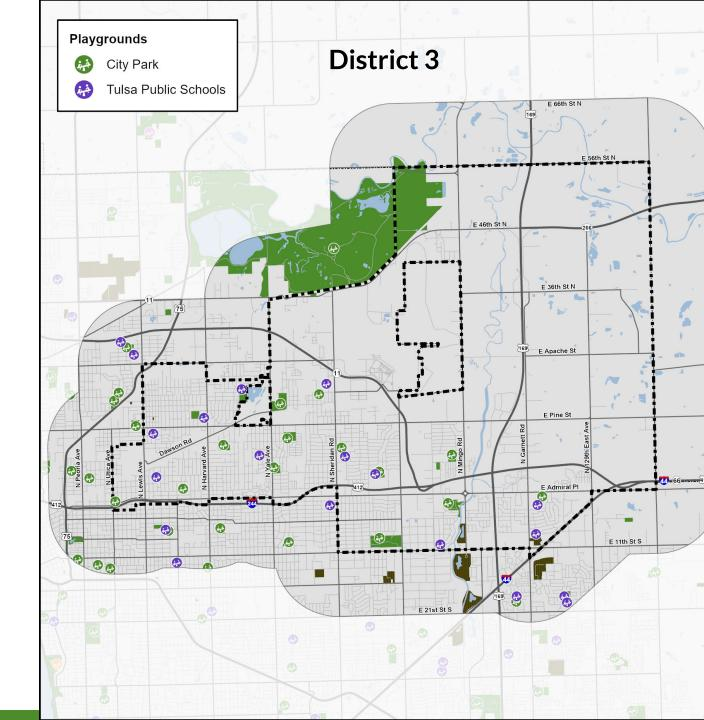
- 32 Developed
 recreational parks with
 amenities
- 6 areas of undeveloped park land

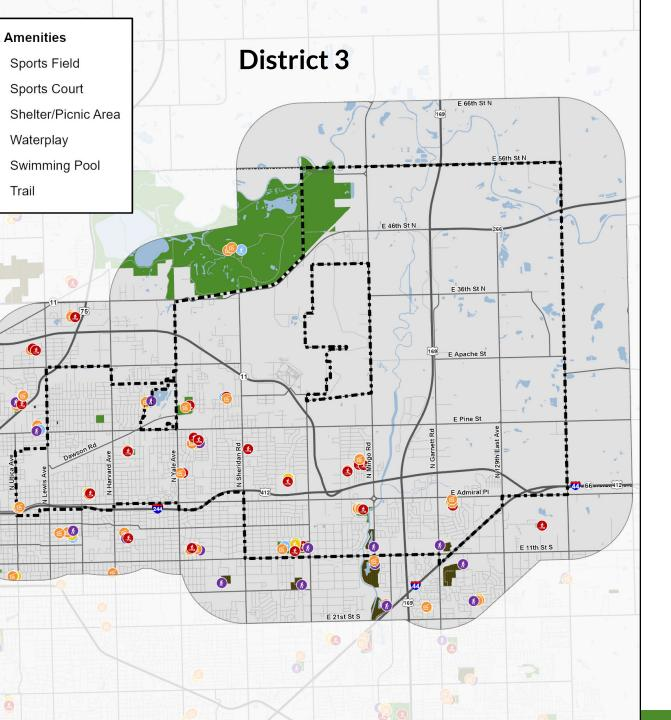
Parks Serving District 3	Within Council District	Play Amenities	Picnic Shelter / Area	Restrooms	Sport Courts (Tennis/Basketba II)	Sports Fields	Water Play Amenities (Pools/Splash Pads/Water Playgrounds)	Trail or Walking Loop	Community Center
Adams Park 1627 N. Atlanta Pl	3								
Admiral Park 29 N. Victor Ave.	3	х	х		х		х		
Archer Park 2831 E. Archer St.	3	х	х	х	x	х	х		
Benton Park 1167 N. 66th E. Ave.	3	х				х			
Boeing Park 9234 E 2 nd St	3	х	х	х	x	х		х	
Chittom Park 3121 E. Queen Pl.	3		х						
Clark Park 11440 E Admiral Pl	3	х	х		х	х		х	
Dawson Park 2035 N. Kingston Pl.	3	х				х	х		х
Jingle Feldman Park 8989 E. King St.	3		х			х			
Lantz Park 821 N Yale Ave	3	х				х			
Loving Park 9162 E. Latimer St.	3	х	х		х	х		х	
Maxwell Park 5251 E Newton St	3	х	х		x		х	х	
McClure Park 7440 E 7 th St	3	х	х	х	х	х	х	х	х
Norvell Park 722 N 77th E Ave	3	х			х	х			
Patrick Park 5123 E. Dawson Rd	3	х		х		х			
Sequoyah Park 3540 E. Newton St.	3	х				х		х	
Ute Park 3540 E. Newton St.	3				x	х		х	

Parks Within 1 Mile Serving District 3	Within Council District	Play Amenities	Picnic Shelter / Area	Restrooms	Sport Courts (Tennis/Basketba II)	Sports Fields	Water Play Amenities (Pools/Splash Pads/Water Playgrounds)	Trail or Walking Loop	Community Center
Braden Park 5036 E 7 th St	5	х	х		х	х	х	х	
Bullette Park 1001 E. King St	1	х	х		х			х	
Centennial Park 1028 E. 6th St.	1			х				х	х
Cowan Park 10901 E 19 th St	5	х			х	х			
Crutchfield Park 1345 E. Independence Ave.	1	х	х		х	х	х		
Franklin Park 1818 E. Virgin St.	1	х	х		х	х		х	
H.B. Johnson Park 1714 123 rd E Ave	6	х	х		х			х	
Kendall Whittier Park 2645 E. 5th. St.	4	х	х	х	х		х	х	
Lloyd Park 2121 E. 29th St. North	1	х	х		х	х			
Mini Park 1 2118 E. Ute St.	1								
Mohawk Park 5701 E. 36th St. North	1	х	х	х		х	х	х	х
Springdale Park 2223 E. Pine St.	1	х	х			х	х	х	
Turner Park 3503 E 5 th Pl	4	х	х			х		х	
Wheeling Park 2209 N. Wheeling Ave.	1	х	х				х		
Wright Park 437 S. 137th E. Ave	6					х			
Redbud Valley 16150 Redbud Dr.	N/A		х	х				х	х

PLAYGROUNDS SERVING DISTRICT 3 (within 1 mile)

- 25 City park playgrounds
- 19 TPS public access playgrounds





PARK AMENITIES SERVING DISTRICT 3 (within 1 mile)

- 22 parks with sports fields (soccer, baseball, and/or football)
- 17 parks with sports courts (tennis, pickleball and/or basketball)
- 22 parks with picnic shelters and/or areas (table or grill)
- 11 parks with water play amenities (pools, splash pads and/or water playgrounds)
- 16 parks with trails and/or walking loops

ZOOM SNAP POLL: What surprised you the most from the district overview we just went through?

- The number of parks serving District 3

- The different types of parks and/or park management systems
 - The number and/or locations of playgrounds
 - The number and/or locations of park amenities

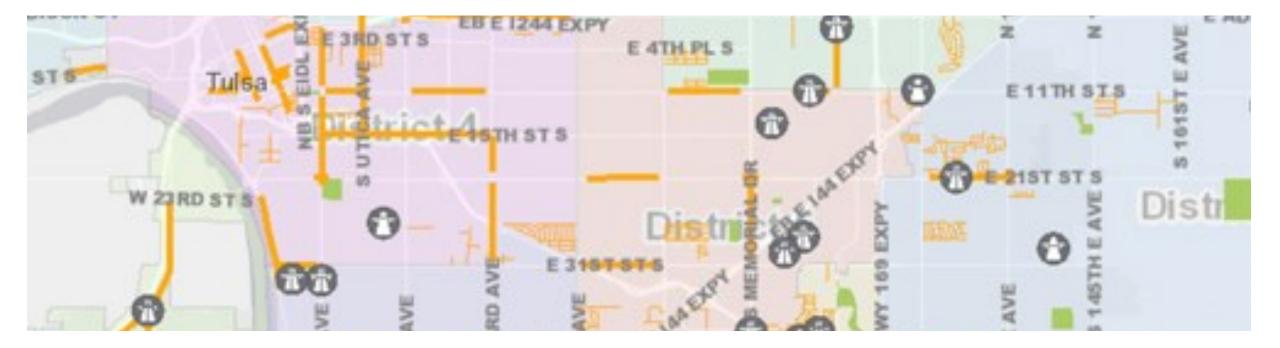
-Something else

- None of it surprised me

BREAK & AUDIENCE QUESTIONS



CAPITAL FUNDING & PROJECTS



CAPITAL FUNDING PACKAGES & TULSA PARKS ALLOCATIONS

In 2013, Tulsans approved \$918.7 million in funding for City improvements projects. In 2019, Tulsans renewed the package with an additional \$639 million.

\$30 million of the additional funding is allocated to Tulsa Parks for dedicated project, deferred maintenance repairs and additional improvements.



2014 Improve Our Tulsa (IOT1) Funding & Projects

As part of the initial Improve Our Tulsa funding package, Tulsa Parks was allocated \$34.94 MM for the following projects:

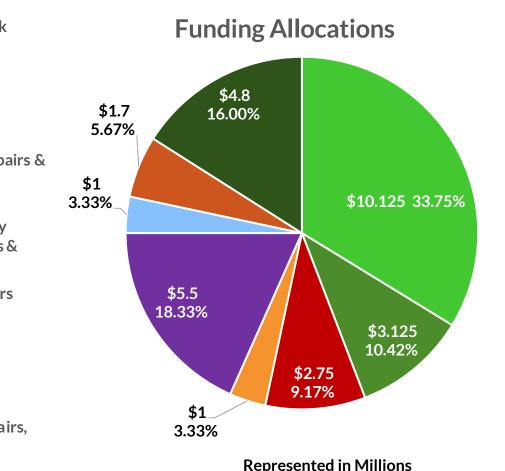
Parks: \$1.975 MM	Playgrounds: \$7.3 MM	Restrooms: \$400,000	Pools: \$13.11 MM
 Cousins Park renovations, including: New Pioneer Village complete with historic buildings, trails, restrooms and infrastructure. 	 4 playgrounds completed 4 playgrounds currently in construction phase 15 playgrounds on hold 	 Restrooms Improvements at Hunter Park, including: Renovate and expand existing restroom facility. 	 3 pools completed Reed pool currently in construction phase Berry Pool is next

IMPROVE OUR TULSA PARKS PROJECTS

- Park Facility Repairs & Improvements
- Fred Johnson Park Rehabiliation
- Ben Hill Park Improvements
- Mohawk Park Repairs & Renovation
- Park Play Amenity Repairs, Upgrades & Additions
- Parking Lot Repairs

Swan Lake

 Tennis Court Repairs, Repurposing & Replacement



Dedicated Project Funding

- Ben Hill Park Improvements
- Fred Johnson Park Rehabilitation
- Mohawk Park Repairs & Renovation
- Parking Lot Repairs
- Swan Lake

Broad Category Project Funding

- Park Facility Repairs & Improvements
- Park Play Amenity Repairs, Upgrades and/or Additions
- Sports Court Repairs, Repurposing and/or Replacement

Deferred Facility Maintenance Category	One Time Repair Cost
HVAC	\$2,336,754
Roofs	\$5,477,316
Security Updates	\$918,288
TOTAL COST	\$8.732 MM
Other Facility Maintenance Category	Annual Repair & Maintenance Costs
Bathroom Fixtures	\$2,000
Ceilings	\$45,000
Doors	\$6,250
Electrical	\$35,000
Flooring	\$72,000
Shelters	\$50,000
Wood/Millwork	\$1,000
TOTAL COST	\$252,350 per year
GRAND TOTAL COST AFTER 6 YEARS	\$10.246 MM

FACILITY REPAIRS & IMPROVEMENTS

- \$8.732 MM of the IOT money is needed to make essential safety repairs to roofs, HVAC equipment, and security updates.
- To complete the other annual repairs and maintenance, we would surpass the \$10.125 MM allocated from IOT2 by ~\$121,000



OUTDOOR PLAY:

REPAIRS, REPLACEMENT & ADDITIONS

- \$1.19MM is already allocated to replace 1 playground and 3 water playgrounds that are no longer safe.
- 13 playgrounds are in poor condition and could be either repaired or replaced. Depending on which, it would cost \$1.95-\$3.03 MM total.
- This leaves ~\$1.165-\$3.025 MM available to:
 - Repair or replace other play amenities
 - Replace a play amenity with something else that better serves the community
 - Install additional park amenities

Play Amenities	Typical Repair Cost	Typical Replacement Cost
Playground	\$100,000	\$200,000
Splash Pad or Water Playground	\$120,000	\$500,000
Additional Amenities	Typical Construction Cost	Details
Tennis Court	\$345,000	Fenced double court with lights
Bathrooms	\$225,000	Includes new utilities
Half Mile Trail	\$110,000	6ft. wide, paved asphalt
Swing Set	\$55,800	4 swings
Lighting Around Playgrounds	\$42,000	6 solar lights
Adult Fitness Equipment	\$95,000	
Picnic Area/Shelter	\$27,500	Includes small shelter, picnic table & grill
Community Garden	\$6,000	Excludes maintenance or staff costs

ZOOM SNAP POLL: What option(s) would you want to see for the park playground(s) closest to you or your household?

-The current playground is fine as is -Repair current playground -Replace with a similar playground -Upgrade to a different playground -Replace current playground with a different amenity -Add an additional amenity to the park -Something else

Parks serving District 3 with Sports Courts	Court Repair Type	Cost to Repair
Admiral Park	Basketball	Resurfaced in 2018
Archer Park	Basketball	Resurfaced in 2018
B.C. Franklin Park	Basketball	New in 2018
Braden Park	Tennis	\$85,980
Boeing Park	Basketball	\$10,000
Bullette Park	Basketball	\$18,200
Clark Park	Multiuse	Resurfaced in 2015
Cowan Park	Tennis	\$36,580
Kendall Whittier Park	Multiuse	New in 2018
Lloyd Park	Tennis Basketball	\$42,990 \$39,000
Loving Park	Tennis Basketball	\$42,990 \$38,000
Maxwell Park	Multiuse	Resurfaced in 2018
McClure Park	Tennis Basketball	\$73,160 \$26,600
Norvell Park	Tennis Basketball	\$18,290 \$39,200
Ute Park	Basketball	\$77,000
TOTAL COST		\$547,999

SPORTS COURTS:

REPAIRS, REPURPOSING & REPLACEMENT

Typical costs of repairs or alternatives based on a 2-court tennis facility:

- Convert to an adult fitness course: \$185,000
- To Repair/Renovation: ranges from \$36,600 to \$86,000 depending on concrete or asphalt courts (asphalt being more expensive to repair)
- Convert to multi-sport court: \$83,000
- Remove to provide green space: \$40,000
- Convert to Community Garden: ~\$6,000

ZOOM SNAP POLL: What option(s) would you want to see for the park tennis court closest to you or your household?

-The current tennis court(s) is/are fine as is -Repair the tennis court(s) -Replace the tennis court(s) -Convert the area into another park amenity -Remove the tennis court(s) to create more green space -Add additional court(s) -Something else

BREAK & AUDIENCE QUESTIONS



SMALL GROUP DISCUSSIONS



WHAT DO YOU WANT TO TALK ABOUT?





RECREATION FACILITIES & PROGRAMS?



WHILE WE'RE IN BREAKOUT ROOMS, YOU CAN STILL GIVE YOUR INPUT & FEEDBACK

- Take our public survey using this QR code
- Email <u>letstalktulsaparks@cityoftulsa.org</u>
- Call 596-PARK (7275) and select option 4
 to leave a voicemail
- Post your questions, input, feedback or ideas in the comments of this video










FINAL FEEDBACK & AUDIENCE QUESTIONS





NEXT STEPS

FOR YOU:

- Take our public survey at www.cityoftulsa.org/letstalktulsaparks
- Call 596-PARK (7275) or email your general feedback & ideas to letstalktulsaparks@cityoftulsa.org

FOR TULSA PARKS:

- Complete virtual community meetings for each City Council district
- Publish public feedback report
- Recommend prioritized Improve Our Tulsa projects & funding to City Council
- Update Tulsa Parks master plan

